

SAMSUNG LED

Illuminated



LED EMERGENCY LIGHTS

V-TAC new range of LED emergency lights comes at an age of increased awareness and standards for safety compliance in different infrastructures. Now equipped with highly efficient LEDs provided by Samsung, these emergency lights include clear-cut exit signs, and are powered by high performance batteries, to provide a longer lifespan, lower maintenance, with increased working time when activated. V-TAC's emergency lights are a smart choice for effective emergency lighting to meet fire & safety assessments in residential and commercial buildings, offices, hotels, hospitals, and schools

Key Features

- Thermoplastic PC built
- High quality Ni-Cd batteries made for longevity & low maintenance reliable emergency backup of 3 hours
- Rectangular type plastic with different signs for various locations
- Single or double face configuration
- Wall, side, or ceiling mounted
- LED indicator light and push button test switch LEDs mounted on print circuit board
- 12-24-hour recharge after more than 3-hour discharge
- Efficient thermal management technology
- Corrosion-free mounting clamps
- Maintained operation mode

Application

Offices, hospitals, corporate buildings, schools, and commercial establishments









LED EMERGENCY LIGHTS

LED Exit Light - Surface

- IP20
- PC body
- 3 Stickers
- 16 SMD LEDs
- AC:220-240V,50/60Hz
- Wall/Ceiling Installation
- Ni-Cd 3.6V,900mAh Battery
- 12-hour Charging Time
- Green Light Indicator Test Button
- 3 Way Legend Available
- Mode Of Operation Maintained
- >3-hour Emergency Operation Time
- 24 Meters Viewing Distance From Both Sides











Model	ѕки	Watts	Lumen	Box Qty
<u>VT-519-S-12</u>	836 - 6000K WHITE	2w	140lm	10



LED EMERGENCY LIGHTS

LED Exit Light-Recessed

- IP20
- PC body
- 3 Stickers
- 16 SMD LEDs
- AC:220-240V,50/60Hz
- Recessed/Ceiling Installation
- Ni-Cd 3.6V,900mAh Battery
- 12-hour Charging Time
- Green Light Indicator Test Button
- 3 Way Legend Available
- Mode Of Operation Maintained
- >3-hour Emergency Operation Time
- 24 Meters Viewing Distance From Both Sides



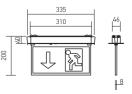


12 HOURS CHARGING TIME





Model	SKU	Watts	Lumen	Box Qty
VT-522-S-12	835 - 6000K WHITE	2w	140lm	10







LED EMERGENCY LIGHTS

LED Exit Light - Bulkhead

- IP20
- ABS+PC body
- 20 SMD LEDs
- AC:220-240V,50/60Hz
- Ni-Cd 4.8V, 900mAh Battery
- 12-hour Charging Time
- Green Indicator Light
- Mode Of Operation Maintained/Non Maintained
- >3-hour Emergency Operation Time

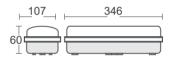




12 HOURS CHARGING TIME



Model	SKU	Watts	Lumen	Box Qty
<u>VT-511-S</u>	899 - 6000K WHITE	3.8w	110lm	10



LED EMERGENCY LIGHTS

LED Exit Light - Bulkhead

- IP65
- PC body
- 3 Stickers
- 30 SMD LEDs
- AC:220-240V,50/60Hz
- Wall Installation
- Ni-Cd 4.8V,900mAh Battery
- 12-hour Charging Time
- Green Light Indicator Test Button
- 3 Way Legend Available
- Mode Of Operation Maintained
- >3-hour Emergency Operation Time
- 22 Meters Viewing Distance From Both Sides








12 HOURS CHARGING TIME

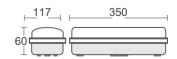



IP65
RATING











EMERGENCY LIGHTS

V-TAC features a line of premium quality LED emergency lights for clear and bright emergency illumination. Inclusive of evident exit signs, these signs are powered by high performance batteries, rendering a longer lifespan and lower maintenance. V-TAC's emergency lights and signs are a practical and valuable asset to many applications inclusive of o ces, hotels, hospitals and residential areas.

Key Features

- Thermoplastic PC housing, Rectangular type plastic with different signs
- Single or double face configuration
- Universal (wall, side or ceiling) mounting
- Low energy consumption only 2.0 watts at 120V
- LED indicator light and push button test switch
- LEDs mounted on print circuit board
- 24 hours recharge after more than 3 Hours discharge
- Efficient thermal management technology
- Corrosion free mounting clamps
- High performance Ni-Cd batteries made for Longevity & low maintenance
- Reliable Emergency backup of 3 hours











Exit Light 4IN1 with Self Test Button

Lamp Type: 20 SMD LEDs

Input Voltage: AC:200-240V,50/60Hz

Protection Rating: IP20
Material: PC+PMMA

Exit Lamp Type: Ceiling, Hanging, Sidewall and Wall Mounting

Viewing Distance: 30 Meters From Both Sides

Emergency Operation Time: >3 Hours

Battery: Ni-cd AA, 3.6V, 0.6Ah

Recharging Time: 24 Hours

Test Button: Green Light Indicator Test Button

Stickers: 4 Stickers

Legends: 4 Ways Legend Available

Mode Of Operation: Maintained
Size: 350×29×195mm

Model	SKU	Watts	Lumen	Box Qty
<u>VT-995</u>	7675 - 6000K WHITE	2.5W	100	20

REMOTE CONTROL FOR EXIT LIGHT

SKU:11362



① Ceiling ② Sidewall

Sidewall

Hanging @ Wall Mounting





Lamp Type: 16 SMD LEDs
Input Voltage: AC:220-240V,50/60Hz

Protection Rating: IP65

Material: PC Cover

Exit Lamp Type: Wall – Bulkhead

Viewing Distance: 22 Meters From One side

Emergency Operation Time: >3 Hours

Battery: Ni-cd 3.6V, 1200mAh

Recharging Time: 24 Hours(initial charge 36 hours)
Test Button: Green Light Indicator Test Button

Stickers: 4 Stickers

Legends: 4 Ways Legend Available

Mode Of Operation:MaintainedSize:346×107×60mm

Model	SKU	Watts	Lumen	Box Qty
<u>VT-533ST</u>	8665 - 6500K WHITE	3W	140	10



IP65
RATING





















Exit Light - Bulkhead

Lamp Type: 16 SMD LEDs

Input Voltage: AC:220-240V,50/60Hz

Protection Rating: IP65

Material: PC Cover

Exit Lamp Type: Wall - Bulkhead

Viewing Distance: 22 Meters From One side

Emergency Operation Time: >3 Hours

Battery: Ni-Cd 3.6v,1200mAh

Recharging Time: 12 Hours

Test Button: Green Light Indicator Test Button

Stickers: 4 Stickers

Legends: 4 Ways Legend Available

Mode Of Operation:MaintainedSize:346×107×60mm

Model	SKU	Watts	Lumen	Box Qty
<u>VT-543</u>	83111 - 6400K WHITE	3w	140	12







12Hrs
CHARGING TIME





Emergency -Bulkhead

Lamp Type: 16 SMD LEDs

Input Voltage: AC:220-240V,50/60Hz

Protection Rating: IP65
Material: PC

Exit Lamp Type: Wall - Bulkhead

Viewing Distance: 22 Meters From One side

Emergency Operation Time: >3 Hours

Battery: Ni-cd 3.6V, 1200mAh

Recharging Time: 24 Hours

Test Button: Green Light Indicator Test Button

Stickers: 4 Stickers

Legends: 4 Ways Legend Available
Mode Of Operation: Maintained & Non Maintained

Size: 346×104×58mm

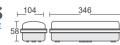
Model	SKU	Watts	Lumen	Box Qty
<u>VT-533</u>	8437 - 6400K WHITE	3w	140	10



IP65



24Hrs

















Emergency-Downlight

Material: Poly Carbonate & Aluminium

Mouned: Ceiling Recessed

Life Time Of Battery: 2 Years

Lamp Protection: Over Charge And Discharge Protection
Led Indicator: Green Light Indicator Test Button

Charging Current:90mAConvert Voltage:AC:155VDischarging Current:300mADischarge Duration:3 Hours

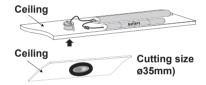
Spec Of Battery: 3.6V 1800mAh Ni-cd Battery

Packing: 38.5×22×25mm

IP Rating: IP20

Mode Of Operation: Non Maintained

Model	SKU	Watts	Lumen	Box Qty
<u>VT-503</u>	8274 - 5500K WHITE	3w	140	20





Emergency-Twin Spotlight

 Lamp Type:
 2×6 SMD LEDs

 Input Voltage:
 AC:220-240V,50/60Hz

Protection Rating: IP65

Material: PC

Exit Lamp Type: Wall Mounted

Viewing Distance: 22 Meters From One side

Emergency Operation Time: >3 Hours

Battery: Ni-Cd 3.6V,300mAh

Recharging Time: 24 Hours(intial charge 36 hours)

Test Button: Green Light Indicator Test Button

Stickers: 4 Stickers

Legends: 2 Ways Legend Available

Mode Of Operation: Non Maintained

Size: 296×75×272mm

Model	SKU	Watts	Lumen	Box Qty
<u>VT-526</u>	80981 - 6000K WHITE	6W	300	5









